

UR60A 11/19/18 Item # 13439

W x D x H 60" x 30" x 33.63"* *with 4" casters



















Dimensions / Capacity	One-Section UR60A
nterior Storage Capacity (CF)	17.55 ft ³
nterior Storage Capacity (CF) (AHAM)	15.38 ft ³
Overall Width x Depth (including 1" bumper)	60" x 31"
leight (including 4" casters)	33.63"
Door Opening Width x Height	25.5" x 23"
Depth with Door Open at 90° (including 1" bumper)	58.5"
Adjustable Shelves	2
Shelf Dimensions (W x D)	27.25" x 16"
Crated Weight	272 lbs.
Crated Length x Width x Height	62.5" x 34" x 36.5"
Electrical / Refrigeration	62.5" x 34" x 36.5" One-Section UR60A 115/60/1
Electrical / Refrigeration Voltage	One-Section UR60A
Electrical / Refrigeration Voltage HACR Breaker	One-Section UR60A 115/60/1
Electrical / Refrigeration /oltage HACR Breaker Electrical Connection (NEMA)	One-Section UR60A 115/60/1 15.0 Amps
Electrical / Refrigeration /oltage HACR Breaker Electrical Connection (NEMA) /oltage Range Ambient Temp. Range	One-Section UR60A 115/60/1 15.0 Amps 5-15P
Electrical / Refrigeration /oltage HACR Breaker Electrical Connection (NEMA) /oltage Range Ambient Temp. Range	One-Section UR60A 115/60/1 15.0 Amps 5-15P (1) 104-126
Electrical / Refrigeration /oltage HACR Breaker Electrical Connection (NEMA) /oltage Range Ambient Temp. Range Control Setpoint Range	One-Section UR60A 115/60/1 15.0 Amps 5-15P (1) 104-126 45° to 100°F
Electrical / Refrigeration Voltage HACR Breaker Electrical Connection (NEMA) Voltage Range Ambient Temp. Range Control Setpoint Range Amperage Energy Consumption (kWh/day) @ASHRAE	One-Section UR60A 115/60/1 15.0 Amps 5-15P (1) 104-126 45° to 100°F 32° to 52°F
Electrical / Refrigeration /oltage HACR Breaker Electrical Connection (NEMA) /oltage Range Ambient Temp. Range Control Setpoint Range Amperage Energy Consumption (kWh/day) @ASHRAE Heat Rejection (BTU/Hr.) @NSF	One-Section UR60A 115/60/1 15.0 Amps 5-15P 104-126 45° to 100°F 32° to 52°F 3.1
Crated Length x Width x Height Electrical / Refrigeration Voltage HACR Breaker Electrical Connection (NEMA) Voltage Range Ambient Temp. Range Control Setpoint Range Amperage Energy Consumption (kWh/day) @ASHRAE Heat Rejection (BTU/Hr.) @NSF Approx. Nominal Compres. BTU/HR (HP) Refrigerant / Charge Amount (oz)	One-Section UR60A 115/60/1 15.0 Amps 5-15P (*) 104-126 45° to 100°F 32° to 52°F 3.1 0.89

Options

□ 2.25" Casters	☐ Additional epoxy shelves
☐ 6" Casters	☐ Overshelves

Warranty

* 3 Year - parts and Labor on entire machine. 5 Year - Parts on Compressor Valid in United States, Canada, Puerto Rico and U.S. Territories. Contact factory for warranty in other countries.

Item #:	
Project:	
Qty:	
AIA#:	

Features

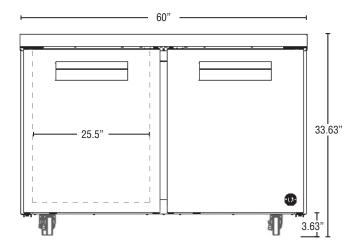
- Engineered to maintain NSF-7 temperatures in 100°F ambient.
- Stainless steel exterior front, sides, and top with stainless steel interior sides, back, and floor
- Front breathing air flow design
- · Environmentally friendly R290 hydrocarbon refrigerant
- Cabinet and doors are insulated with 2" CFC free, foamed in place polyurethane
- Exclusive "stepped" door design to protect door gasket
- Spring assisted self-closing doors with stay open feature
- Extruded aluminum flush mount door handle
- Field reversible doors
- · Magnetic door gasket is easily removable for cleaning
- · E-coated evaporator coil
- One epoxy coated shelf per section is standard
- Anodized aluminum shelf supports adjustable in 1/2" increments
- Standard with 4" casters (two with brakes)
- 10 ft. cord and plug

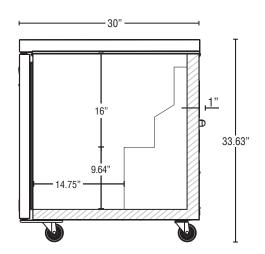
[☐] Cylinder locks (-01 factory installed)*

^{*} SPECIAL ORDER- Allow 4-6 weeks lead time

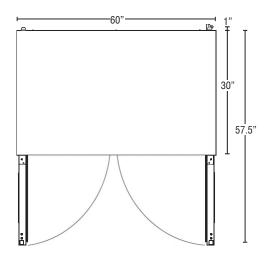


FRONT VIEW SIDE VIEW





PLAN VIEW



Cabinet Construction

The exterior cabinet top, front, and sides, are constructed of high quality stainless steel. The exterior back and bottom are constructed of coated steel. The cabinet interior features stainless steel back, sides, and floor with an ABS top. One heavy duty epoxy coated shelf per section is standard. Mounted on anodized aluminum pilasters the shelves are adjustable in ½" increments. Cabinet walls are insulated with 2" CFC free, foamed in place polyurethane. 4" polyolefin, stem casters (two with brakes) are standard.

Door Construction

Doors are constructed of high grade stainless steel exterior with an ABS interior liner and are insulated with 2" CFC free, foamed in place polyurethane. Hoshizaki's exclusive "stepped" design protects the gasket while product is removed from the cabinet. Doors are provided with a one piece, extruded aluminum, flush mount handle. Spring assisted self-closing doors are equipped with a stay open feature past 90 degrees. Snap-in magnetic door gaskets are durable and easily removed for cleaning. Field reversible door hinging is standard.

Refrigeration System

The high efficiency refrigeration system is self-contained with an E-coated evaporator for extended life. Condensate removal is accomplished with an energy efficient non-electric evaporation system. A capillary tube controls the flow of environmentally friendly R290 refrigerant through the evaporator. Refrigeration system utilizes an "off cycle" defrost to eliminate any ice on the evaporator coil. 115 volt units are equipped with a ten foot cord and plug (20.0 amps or less).