## **CAMBRO® HIGH HEAT FOOD PANS**



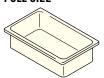
- Ideal for use in microwaves, steam tables, ovens and hot holding applications.
- Reduce unnecessary handling high heat food pans can go from prep, to cooler, to oven to hot holding applications at temperatures ranging from -40° to 375°F (-40° to 190°C).
- High Heat Food Pans are safe for use in high-temp commercial dishwashers.



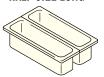
# **Enhanced Functionality**

Cambro® High Heat Food Pans withstand and adapt to different temperatures cold to hot, thus expanding functionality and reducing unnecessary handling.

#### **FULL SIZE**



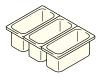
### \*HALF SIZE LONG



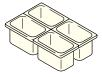
HALF SIZE



ONE THIRD SIZE



**QUARTER SIZE** 



**ONE SIXTH SIZE** 



**ONE EIGHTH SIZE** 



\*ONE NINTH SIZE









3" (7,6 cm)

5" (12,7)

21/2" (6.5)

21/2" (6.5)

4" (10)

6" (15)

3" (7,6 cm)

5" (12,7)

21/2" (6,5)

4" (10)

6" (15)

3" (7,6 cm)

5" (12,7)

21/2" (6,5)

4" (10)

6" (15)

21/2" (6,5)

4" (10)

6" (15)

3" (7,6 cm)

5" (12,7)

4" (10)

CONFIGURATIONS	PAN CODE	PAN DEPTH	CAPACITY
1/1	12HP	2½" (6,5 cm)	8.9 qt.
12¾" x 20¾" (32,5 x 53 cm)	14HP	4" (10)	13.7
(32,3 x 33 ciii)	16HP	6" (15)	20.6

13CLRHP

15CLRHP

10HPD

22LPHP

24LPHP

20LPHPD

22HP

24HP

26HP

23CLRHP

25CLRHP

20HPD

32HP

34HP

**36HP** 

33CLRHP

35CLRHP

30HPD

42HP

44HP

46HP

40HPD

62HP

64HP

66HP

63CLRHP

65CLRHP

60HPD

1/2 Long*
6¾" x 20¾"
(16,2 x 53 cm)

1/2
10½6" x 12¾"
(26,5 x 32,5 cm)

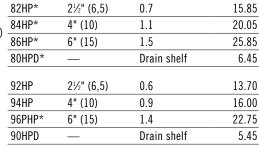




1.10	
1/6	
63/8" x 615/16"	
(16,2 x 17,6 c	

6<sup>5</sup>/<sub>16</sub>" x 5<sup>3</sup>/<sub>16</sub>" (16,12 x 13,17 cm)

1/9
1¼" x 615∕16"
(10,8 x 17,6 cm)



Case Pack: 6

Color: Amber (150), Black (110), Sandstone (772). Drain Shelf and Colander Color: Amber (150).

\*Not Available in Sandstone (772)

### **Drain Shelves**



Lifts contents out of liquids to enhance food quality and freshness. Available to fit all pan sizes.

### **Colander Pans**

PRICE EA.

Colander Pan

Colander Pan

Drain shelf

Drain shelf

Colander Pan

Colander Pan

Colander Pan

Colander Pan

Drain shelf

Drain shelf

Colander Pan

Colander Pan

Drain shelf

Drain shelf

3.2

5.3

4.1

6.3

9.4

2.5

3.8

5.6

1.8

2.7

3.9

1.1 1.6

2.4

\$ 64.10

77.55 100.80

77.55

100.80

42.45

45.60

56.70

21.20

31.95

41.55

53.25

41.55

53.25

19.05

26.75

34.65

47.15

34.65

47.15

14.30

23.15

28.60

36.65

14.30

18.10

21.85

26.50

21.85

26.50

7.35



Liquids drain away from food into the pan below for enhanced food quality and improved food safety.



Steam



**Hold Hot Foods** 



Drain

For more information about Cambro products visit www.cambro.com or contact your Distributor, Cambro Sales Representative or the Cambro **Customer Service Department.** 

# **High Heat Food Pan Lids**



## **Flat Cover**

Available in all pan sizes.



FITS PAN	CODE	DESCRIPTION	PRICE EA.
GN 1/1	10HPC	Flat cover	\$ 57.55
12¾" x 20½" (32,5 x 53 cm)	10HPCH	Cover with handle	57.55
(32,3 x 33 cm)	10HPCHN	Notched cover w/ handle	57.60
	10CWGL	GripLid	37.95
GN 1/2 Long	20LPHPC	Flat cover	34.35
6¾" x 20½" (16,2 x 53 cm)			

### **Cover with Handle**

Deep molded handle gives secure grip.



GN 1/2	
$10\frac{7}{16}$ " x	12¾"
$(26,5 \times 3)$	32,5 cm)

20HPC	Flat cover	25.05
20HPCH	Cover with handle	26.55
20HPCHN	Notched cover w/ handle	30.45
20HPL	FlipLid	44.10
20HPLN	Notched FlipLid	44.10
20CWGL	GripLid	26.35

## **Notched Cover** with Handle

Easy access for ladles or spoons.



GN 1/3	
615/16" x	123/4"
(17.6 x)	32.5  cm

30HPC	Flat cover	18.70
30HPCH	Cover with handle	21.10
30HPCHN	Notched cover w/ handle	21.10
30HPL	FlipLid	31.50
30HPLN	Notched FlipLid	31.50
30CWGL	GripLid	18.15

## FlipLid®

Flip up lid to easily access contents. Food can be held without getting dried out, increasing yields.



GN 1/4	
63/8" x 107/16"	
(16,2 x 26,5	cm)

40HPC	Flat cover	15.20
40HPCH	Cover with handle	16.35
40HPCHN	Notched cover w/ handle	16.55

### GN 1/6 $6\frac{3}{8}$ " x $6\frac{15}{16}$ " (16,2 x 17,6 cm)

60HPC	Flat cover	13.25
60HPCH	Cover with handle	13.25
60HPCHN	Notched cover w/ handle	13.25
60HPL	FlipLid	18.05
60HPLN	Notched FlipLid	18.05
60CWGL	GripLid	14.90

# Notched FlipLid®

FlipLid with notch to rest spoon in contents with lid closed.



#### GN 1/8 $65\!\!/_{16}\text{"}\ x\ 53\!\!/_{16}\text{"}$ (16,12 x 13,17 cm)

	80HPC	Flat cover	11.15
١	80HPCH	Cover with handle	11.15
,	80HPCHN	Notched cover w/ handle	11.15

#### GN 1/9 $4\frac{1}{4}$ " x $6\frac{15}{16}$ " (10,8 x 17,6 cm)

Case Pack for all Lids: 6 Color: Amber (150). GripLid Color: Clear (135).



## **GripLid®** Molded-in polyurethane gasket on the lid grips the side of the food pan, reducing spills and points of cross-contamination.





# High Heat H-Pan™ with Handle(s)



# H-Pan with Handles (1/3 Size Pan)

- Flat base to maximize contact with heating element.
- Fits all leading manufacturer's Product Holding Units (PHU), including single-sided and pass-through models.
- High Heat Material withstands temperatures from -40° to 375°F (-40° to 190°C).
- Drain shelves lift contents out of liquids to enhance food quality and freshness.
- Reinforced textured handle design with finger grip feature for a secure grasp.
- Handle designed with drain holes to avoid water build-up after warewashing process.











CONFIGURATIONS	PAN Code	DESCRIPTION	PAN DEPTH	APPROX. Capacity	LIST Price ea.
1/3	32HP1H	Single Handle	2½" (6,5 cm)	2.5 qt.	\$ 41.00
6 <sup>15</sup> / <sub>16</sub> " x 12 <sup>3</sup> / <sub>4</sub> " (17.6 x 32,5 cm)	32HP2H	Double Handle	2½" (6,5)	2.5	42.00
(17,0 x 32,3 cm)	30HPD	Drain shelf	_	_	14.30

Case Pack: 6 Color: Amber (150).

Dimensions are for pans only. Does not include handle dimensions.

# H-Pan with Handles (Full Size Pan)

- Full size 2½" deep food pan with handles fits all leading manufacturers' Product Holding Units..
- High Heat Material withstands temperatures from -40° to 375°F (-40° to 190°C).
- Two handles allow employees to reach the pan from either side of the unit for safe handling.
- Drain shelves lift contents out of liquids to enhance food quality and freshness.



CONFIGURATIONS	PAN Code	PAN Depth	APPROX. Capacity	LIST Price ea.
1/1	12HPH	2½" (6,5 cm)	8.9 qt.	\$ 73.70
12¾" x 20¾" (32,5 x 53 cm)	10HPD	_	Drain shelf	42.45
(JZ,J A JJ UIII)				

**Case Pack:** 6 **Color:** Amber (150). Drains listed on previous page.



