



# **CU0415 - 50 lb Self-Contained Ice Machine**

Self-Contained Under Counter Cuber with Storage

## **Features and Benefits**

#### Reliability:

- 3 Year parts and labor warranty.
- Assembled in the USA.
- Corrosion resistant exterior.

#### Ease of Use:

- Slide back door allows easy access to ice in the bin.
- Intuitive control panel allows for quick and easy operation.
- Ice scoop included.

#### Compact Design:

- Only 15" wide, the ice maker can be placed in the tightest locations.
- Optional floor mount kit allows for installation under 34" ADA counter tops.

#### **High Production:**

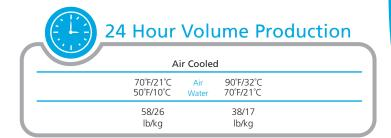
• Produces up to 58 lb (26 kg) per day and stores 36 lb (16 kg), meeting the ice demands for many different applications.

#### Quality Ice:

• Unique evaporator produces crystal clear cubes.

#### Environmentally Friendly:

- Low energy consumption.
- Meets US Safe Drinking Act low lead requirements.
- Non-ozone depleting R-134A refrigerant.



Intuitive Controls



Clear Cube Evaporator Technology



Optional Kit for ADA Applications -Unit seals to the floor



31.9"





Large, slowmelting ice form, ideal for beverages.

Cube Dimensions 7/8" x 7/8" x 7/8" (2.22 x 2.22 x 2.22 cm)



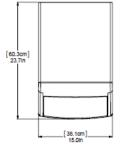


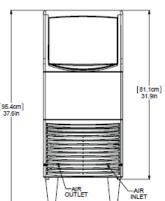
- 3 years parts and labor on all components.
- Warranty valid in North, South & Central America for commercial installations.
- · Contact factory for warranty in other regions.

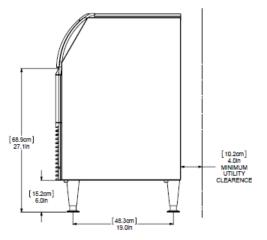


Cube Ice

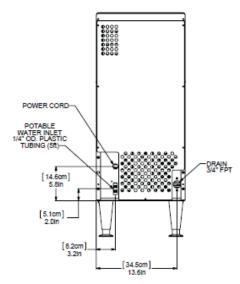
• 101 Corporate Woods Parkway, Vernon Hills, IL 60061 •







Recommended Minimum Clearance: Side: 1/8" Top: 1/4" Back: 4"



# Specifications

	Model Number	Condenser Unit	Storage Capacity Ib/kg	Basic Electrical Volts/Hz/Phase	Max. Fuse Size or HACR Circuit Breaker (amps)	Circuit Wires	Min. Circuit Ampacity	Energy Consumption kWh/100 lb (45.4 kg) 90°F(32°C)/70°F(21°C)	Potable Water Usage Gallons/100 lb (liters/45.4 kg) 90°F(32°C)/70°F(21°C)
	CU0415MA-1	Air	36/16	115/60/1	15	2	Cord	12.0	41/155
ı	*CUR0415MA-	32 Air	36/16	220/60/1	15	2	Cord	12.0	41/155
V	CU0415MA-6	Air	36/16	220-240/50/1	15	2	Cord	12.0	41/155

<sup>\*</sup>Configured for InMetro requirements



## **All Models**

#### Dimensions (W x D x H):

Unit: 15" X 24" X 38"

(38.1 x 61.0 x 96.5 cm)

Includes 6" (15.24 cm) adjustable legs

Shipping Carton: 16" x 27" x 37" (40.6 x 68.5 x 94 cm)

Shipping Weight: 102 lb / 46 kg

BTUs per hour: 1,500

Refrigerant: R-134A



Model Number	Description				
KUFM15	For ADA applications. Floor mount kit lowers overall height to 31.9"				

Scotsman recommends all ice machines have water filtration. See Scotsman water filter specification sheet for details.



## **Operating Requirements**

	Minimum	Maximum	
Air Temperatures	50°F (10°C)	100°F (38°C)	
Water Temperatures	40°F (4.4°C)	100°F (38°C)	
Water Pressures	15 PSIG (1.4 bar)	80 PSIG (5.5 bar)	
Electrical Voltage	-5%	+10%	

Specifications and design are subject to change without notice.





